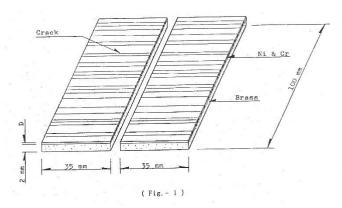
# NI CR TEST PANEL TYPE 1





Ni-Cr test panel is a brass plate, which is plated with nickel and chrome of desired thickness uniformly. The panel is provided with parallel linear cracks on the plated layer by application of stress stretching in a direction perpendicular prospective to the direction of cracks.

Compared with plated layers, brass plate is more ductile so that cracks generated in the plated 1ayer are restricted at the surface of the brass plate. Therefore, the depth of the plated 1ayer becomes identical to that of plated layer. Consequently, precise determination of the depth of cracks is provided by controlling the thickness of the plated layer.

After provision of cracks. Test panel are manufactured by separating a plated panel into two pieces with a cutting line perpendicu1ar to the direction of cracks so that excellent symmetry proportion of the two panels is obtained.

By using this advantage, the panel is effective. In comparing performance characteristics of various penetrant liquids, aging check of penetrant liquid on the inspection lines. Etc.

#### TYPES OF TEST PANELS

There are four kinds of TYPE-I test panels, having different plate thickness i.e. crack depth of 10, 20, 30 and 50  $\mu$ m are provided.

Thus, the way of maintaining the performance of penetrant liquid is provided by selecting the Type of test panels according to the sensitivity of penetrant liquid:

Red dye penetrant testing

TYPE-1 crack depth 30& 50 µm



For ultra-high sensitivity:

For high sensitivity:

For normal sensitivity:

TYPE-I crack depth 10 & 20 µm

TYPE-I crack depth 10, 20& 30µm

TYPE-I crack depth 20, 30 & 50µm

FLUOGRAPHE CONTROMAG SONDEX

**FLUXO** 

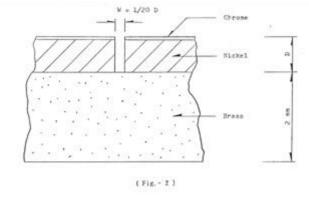


SREM Technologies ZI Ouest, 14 rue des Frères Chappe 72200, La Flèche Tel: 02.43.48.15.10 Mail: info@srem.fr Web: www.srem.fr

### **CRACK DEPTHS**

The crack depth (D) of the TYPE- 1 test panel is equal to the thickness of nickel and chrome plated on the surface of brass board. (See Fig. - 2)

As shown in Fig. -1, the average value of four corners of test panel measured is considered as plate thickness. Each measured value shall be within  $\pm$  10% of the rated size.



Produit: NI CR Date: 25/06/2020 Page: 1/2

# NI CR TEST PANEL TYPE 1




## **RACK INDICATION:**

Photo-2 shows an example of the crack indication on TYPE-I 50  $\mu m$  test panel inspected by using normal sensitivity of fluorescent penetrant and non-aqueous wet developer. As this photo shows that every cracks on the pair of the two pieces panel are obtained excellent symmetrical proportion. Thus, exact comparison test can be done for various penetrant materials.


### **APPLICATION:**

These tests panels are used for the confirmation of sensitivity level for the penetrant inspection material and systems. They are also used to regularly check the performance of penetration inspection materials and equipment



## **SPECIFICATION:**

Externe dimensions	A pair 35 mm x 70 mm
Base metal	Brass plate (thickness: 2 µm
Plating	Electrolytic Nickel and Chrome
Accuracy of crack depth	Within ± 10% of the indicated crack depth
Crack width	Set to 1/20 of the crack depth



FLUOGRAPHE CONTROMAG SONDEX FLUXO



AFNOR CERTIFICATION

SREM Technologies
ZI Ouest,

14 rue des Frères Chappe
72200 La Flèche
Tel: 02 43 48 15 10
Mail: info@srem.fr
Web: www.srem.fr

Produit: NI CR Date: 25/06/2020 Page: 2/2